90th Ordinary General Shareholders Meeting



Nissan Shatai Co., Ltd

Report on the Number of Voting Rights

Report on the Number of Voting Rights

Total number of shareholders as at the end of the 90th fiscal period

3,226

Total number of shares issued

157,239,691

Number of shareholders with voting rights

2,416

Number of voting rights owned

147,715

Items to be Reported

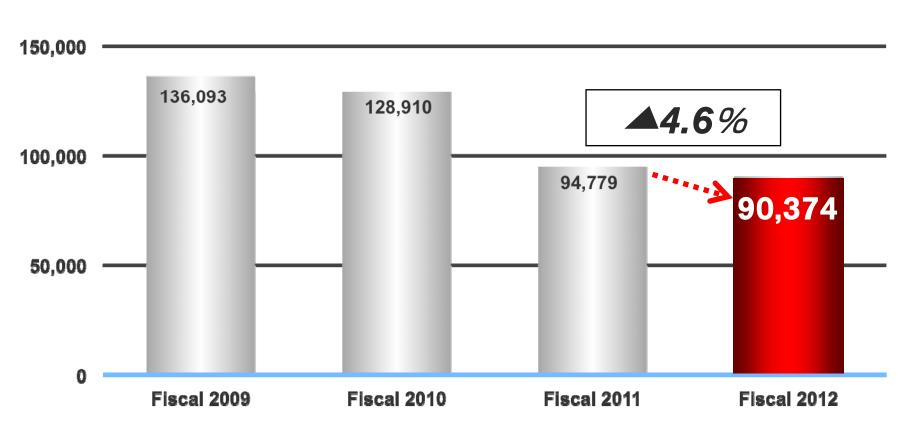
- 90th fiscal period (April 1, 2012 31 March, 2013)
 Business Report, Consolidated Financial
 Statements, and Audit Reports by the
 Accounting Auditor and Board of Statutory
 Auditors
- 2. 90th fiscal period (April 1, 2012 31 March, 2013)
 Report on Financial Statements

Pertaining to the Current State of the Corporate Group

Sales Volume for Passenger Vehicles

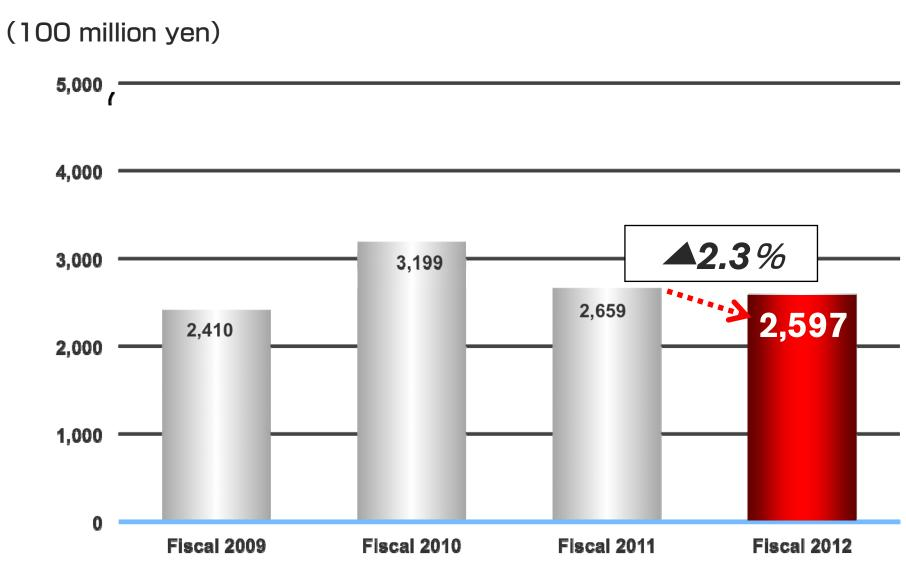
(Units)

200,000

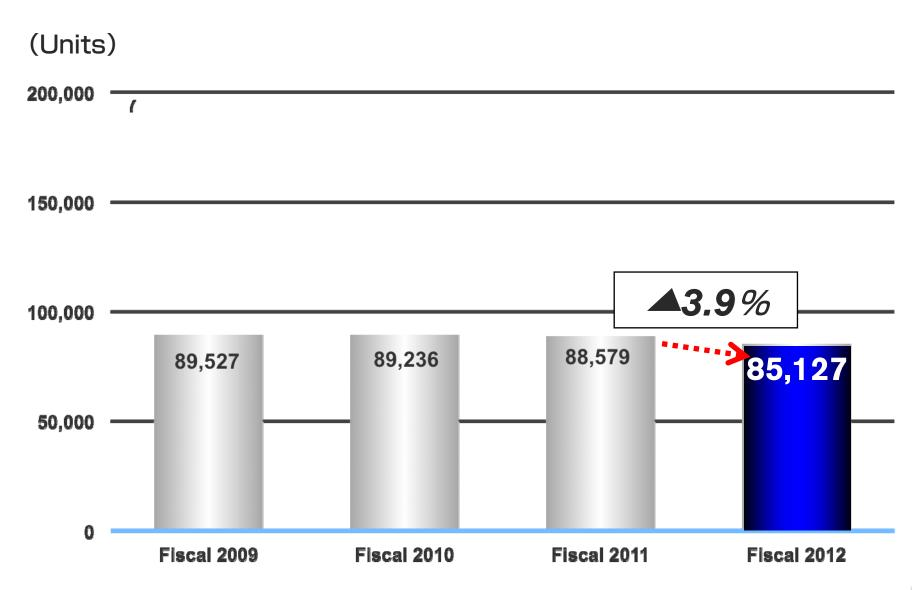


Net Sales for Passenger Vehicles

(Consolidated)



Sales Volume for Commercial Vehicles

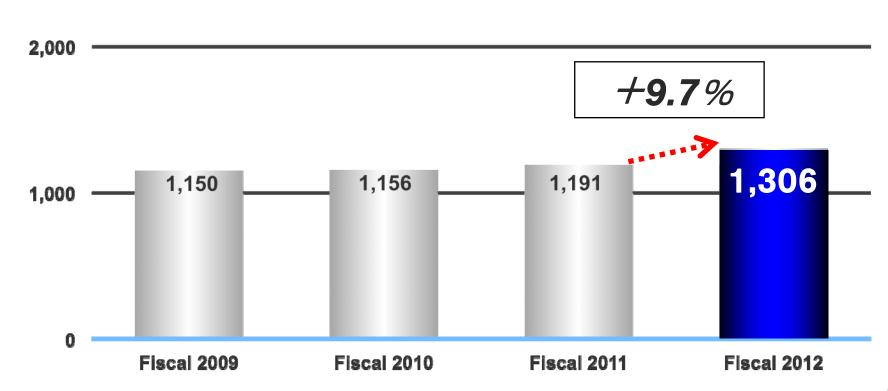


Net Sales for Commercial Vehicles

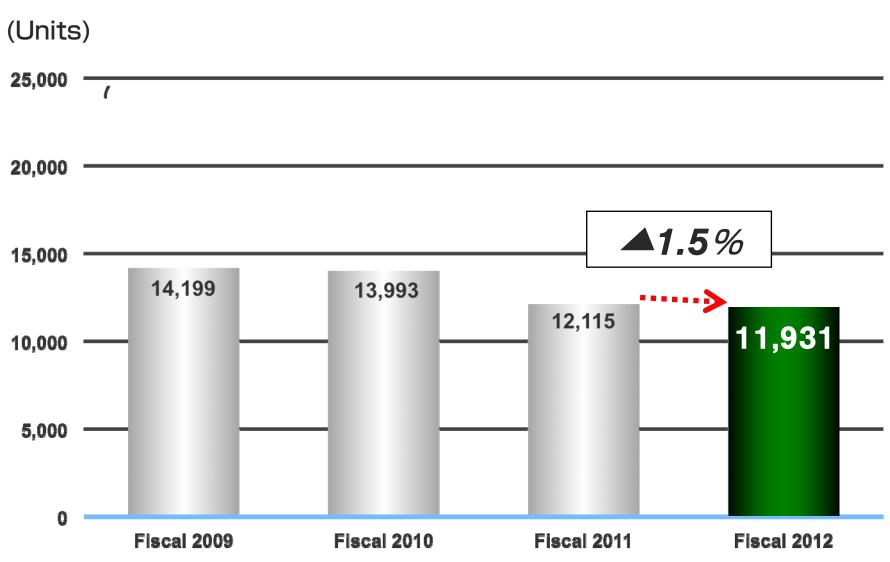
(Consolidated)

(100 million yen)

3,000₍



Sales Volume for Microbuses



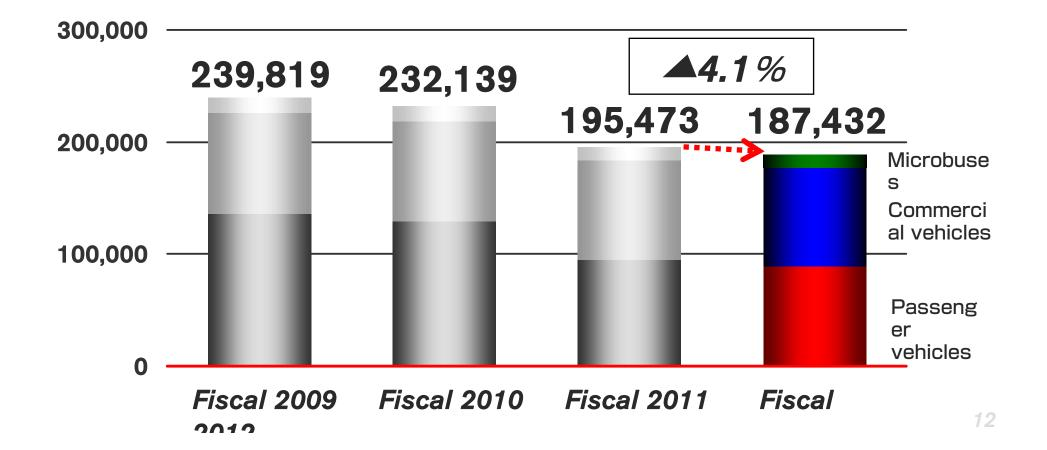
Net Sales for Microbuses

(Consolidated)

(100 million yen) 400 **+1.7**% 300 278 274 236 240 200 100 Fiscal 2009 Fiscal 2010 Fiscal 2011 Fiscal 2012

Total Sales Volume

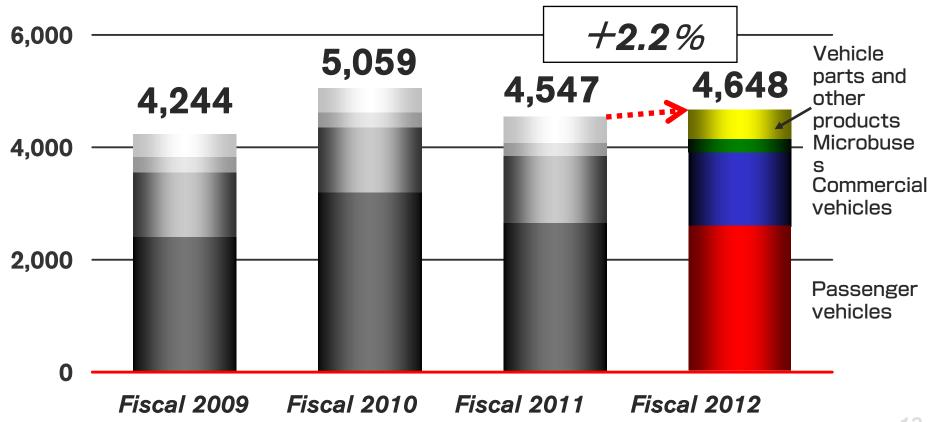
(Units)
400,000 —



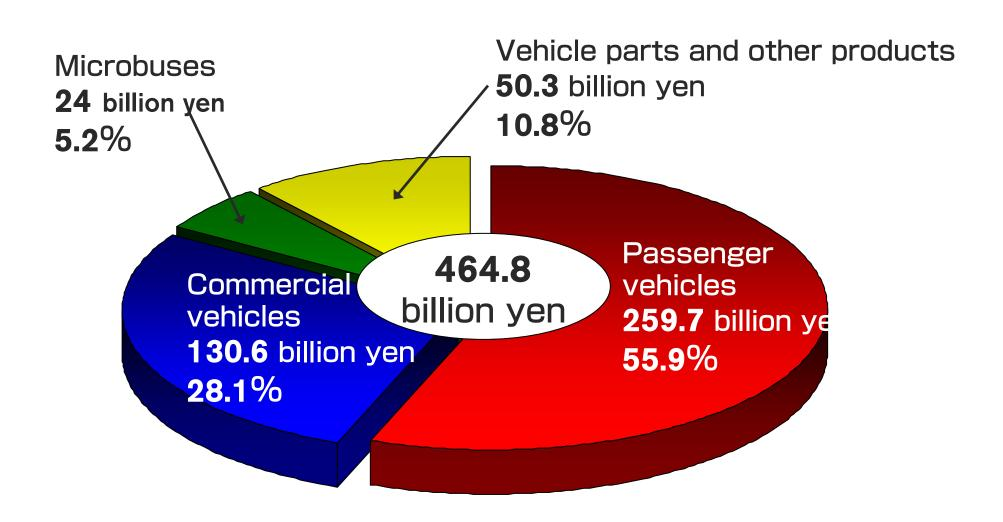
Total Net Sales (Consolidated)

(100 million yen)

8,000

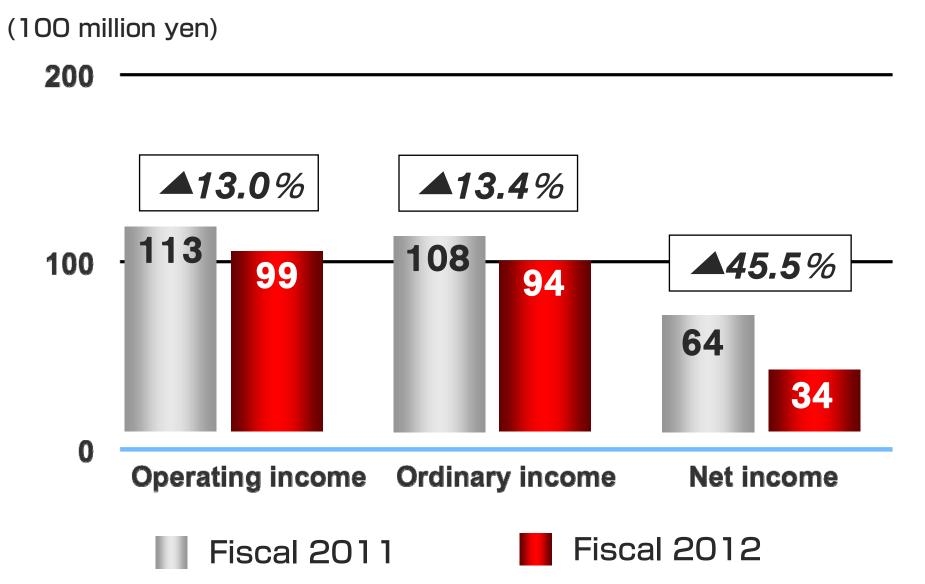


Proportion of Net Sales by Product Category (Consolidated)



Comparison of Income and Losses

(Consolidated)



Funding Activities

Capital Expenditures

Total of approx. 17.4 billion yen

➤Investments pertaining to the production of NV350 Caravan

>Investments pertaining to the reorganization of the Shonan Plant, etc.

Development of Systems to Ensure Proper Conduct of Business

(Internal Control

Please refer to Pages 11 to 13 of the 90th Shareholders' Report.

Consolidated Balance Sheet

As at March 31, 2013

Consolidated Balance Sheet

(Summary)

(100 million yen)

Item	Amount	YoY difference	Item	Amount	YoY difference
Assets	2,397	△104	Liabilities	906	△68
Current assets	1,417		Current liabilities	752	
Fixed assets	980		Long-term liabilities	154	
Tangible fixed assets	889		Net assets	1,491	<i>△</i> 36
Intangible fixed assets	13		Shareholders' equity	1,491	
Investments and other assets	76		Common stock Capital surplus Retained earnings Treasury stock	79 85 1,410 △83	
Total	2,397		Total	2,397	

^{*}Please refer to Page 14 of the 90th Shareholders' Report for details.

^{*}The amounts shown are rounded to the nearest 100 million yen.

Consolidated Statement of Income

From April 1, 2012 To March 31, 2013

Consolidated Statement of Income (Summary)

(100 million yen)

Item	Amount
Net sales	4,648
Cost of sales	4,469
Gross profit	179
Selling, general, and administrative expenses	80
Operating income	99
Non-operating income	5
Non-operating expenses	10
Ordinary income	94
Special gains	17
Special losses	52
Total income taxes	23
Net income	34

^{*}Please refer to Page 15 of the 90th Shareholders' Report for details.

XThe amounts shown are rounded to the nearest 100 million yen.

Consolidated Statement of Changes in Net Assets

From April 1, 2012 To March 31, 2013

Please refer to Pages 16, 17 of the 90th Shareholders' Report.

Financial Statements

Please refer to Pages 22 to 31 of the 90th Shareholders' Report.

1. Commenced production of NV350 Caravan





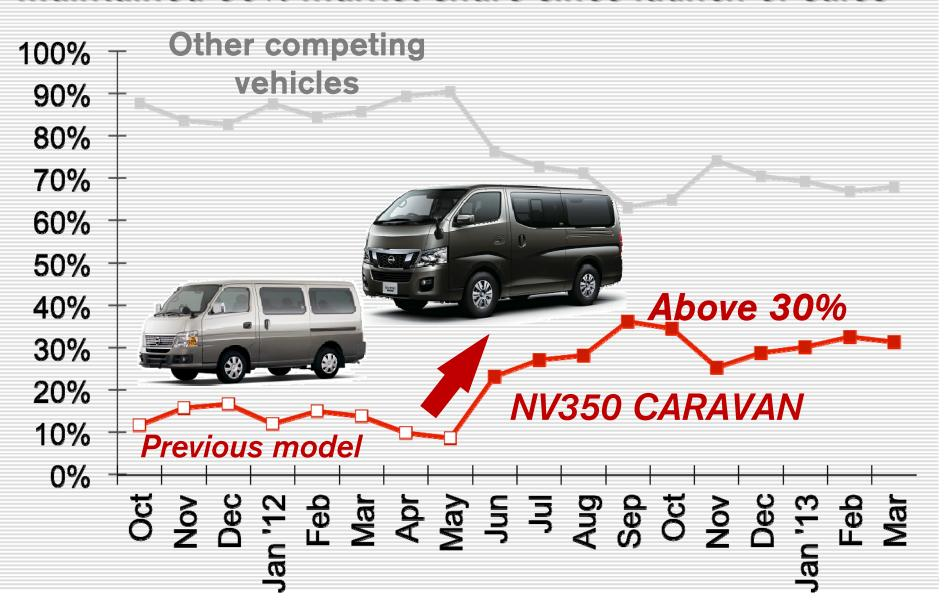


Commenced production for 136 countries around the world during fiscal 2012

Established a production framework for full-capacity output at



Maintained 30% market share since launch of sales



Special Purpose Vehicle/Customized Car for NV350 Caravan





Rider

Transporter (Base vehicle)



Courtesy car/for infants



Refrigerator car



Lifter

Examples of Bodywork Done Overseas

NV 350 Caravan with bodywork done by a local manufacturer



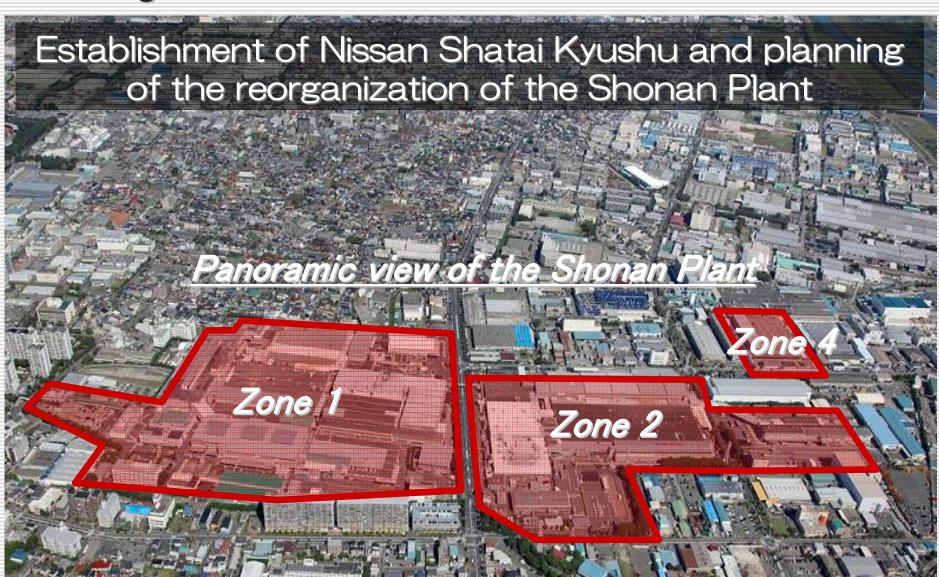




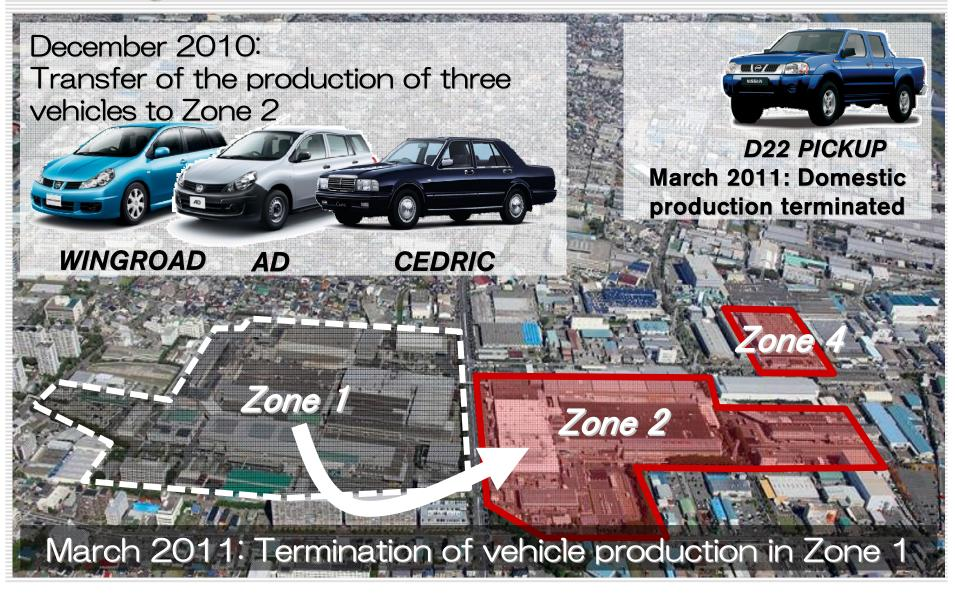




2. Reorganization of the Shonan Plant



2. Reorganization of the Shonan Plant



2. Reorganization of the Shonan Plant



Mixed production of six vehicle models with different structures



Named Plant of the Year under the Global Nissan Quality



FY12
Global NISSAN Quality Award
Plant of the year



Highly appraised for consolidation of the Monozukuri Department

3. Efforts to expand production volume

Example of Patrol Pickup











TO I W

3. Efforts to expand production volume

Example of Patrol Pickup









3. Efforts to expand production volume





- New injection of automatic cars into market (Gulf countries in the Middle East)
- Promotion of market survey activities in each region
- > Expansion of sales support activities

Challenges to be Addressed Initiatives for Fiscal 2013

Business Environment

- O Correction of appreciation of a yen that has hit a historical high
- O Emerging clarity of trends toward economic recovery
- Sluggish growth for domestic demand
- Shift in demand toward light vehicles





Proportion of light vehicles among new cars sold



Focus of Activities

Aim to further strengthen competitiveness through Nissan Shatai Kyushu, which has established a production framework with full-capacity output, and the Shonan Plant, which has completed consolidation of production processes.



Nissan Shatai Kyushu with a production framework of full-capacity output



Shonan Plant after consolidation of production

1. Nissan Shatai Kyushu



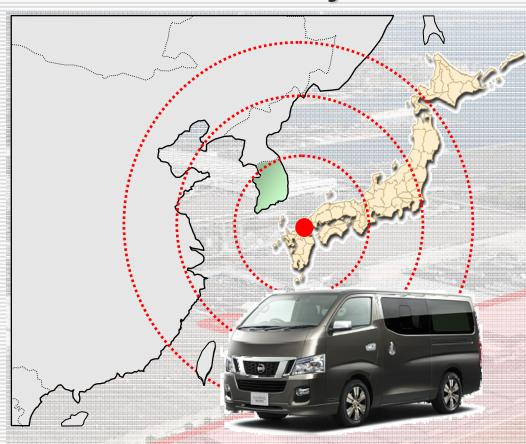
1. Nissan Shatai Kyushu





Pursuit of optimal efficiency through full-capacity output, in collaboration with suppliers

1. Nissan Shatai Kyushu





Launch of a logistics system that enables use of vehicles in Japan and Korea with a dual license plate

1. Nissan Shatai Kyushu











Aim to further reduce total cost through streamlining production in tandem with the expansion of Special Purpose Vehicle series, etc.

1. Nissan Shatai Kyushu









Aim for the best quality in the world

1. Nissan Shatai Kyushu

Strengthening of quality inspection system overseas

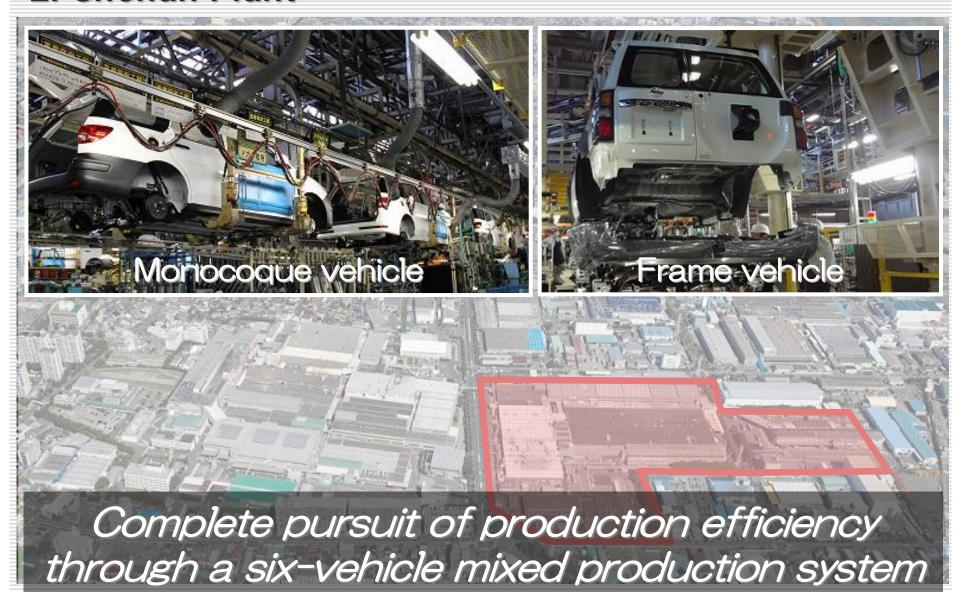


Strengthening of factor analysis capability at production plants



Establishment of a robust quality assurance system through the consolidation of the Monozukuri Department

2. Shonan Plant



2. Shonan Plant

Expansion of production volume

Vehicles produced at Shonan Plant are characterized by their diverse applications and long-life.













2. Shonan Plant

LPG-compatible universal design taxi

Japan domestic market







2. Shonan Plant

New injection of Y31 Cedric Taxi into the market

Hong Kong







2. Shonan Plant

Enhancement of specifications for Patrol and Patrol Pickup

Middle East, Australia, Africa, etc.









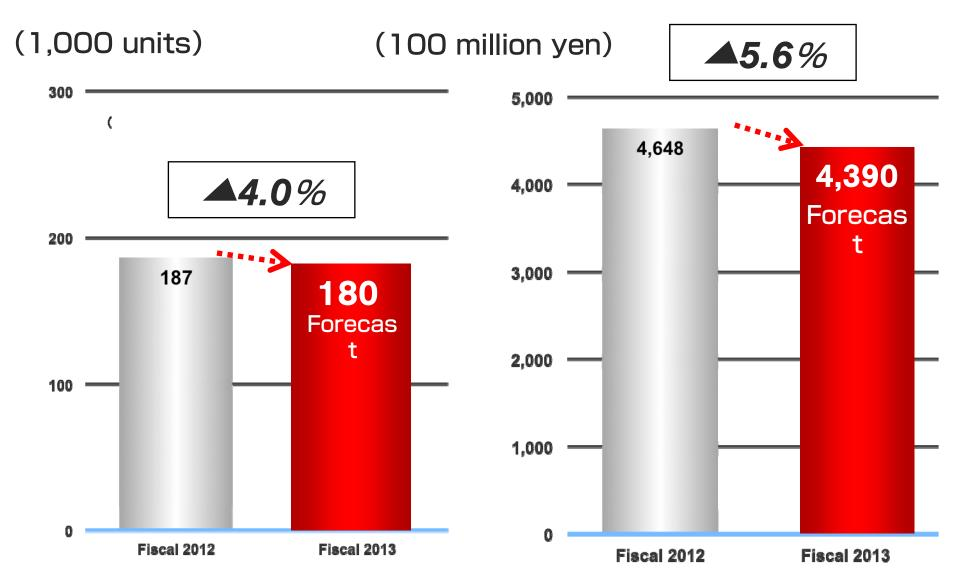
Activities for Fiscal 2012 and Initiatives for Fiscal 2013

Business Outlook for Fiscal 2013

(Consolidated)

Total Sales Volume

Net Sales



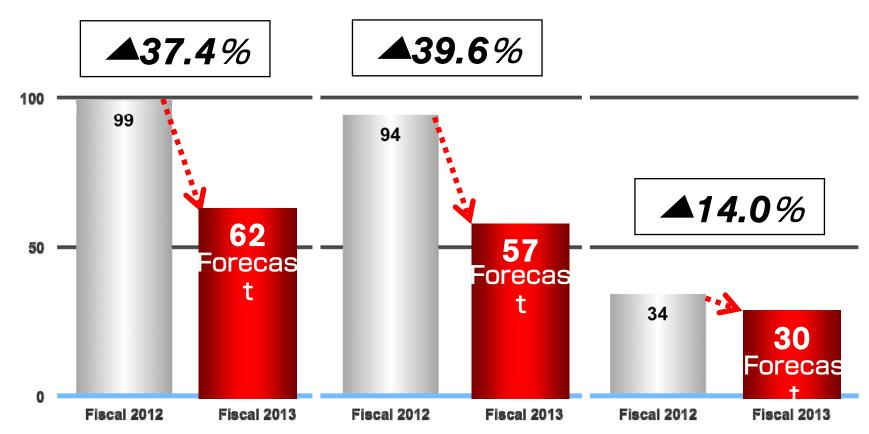
(Consolidated)

Operating income

Ordinary income

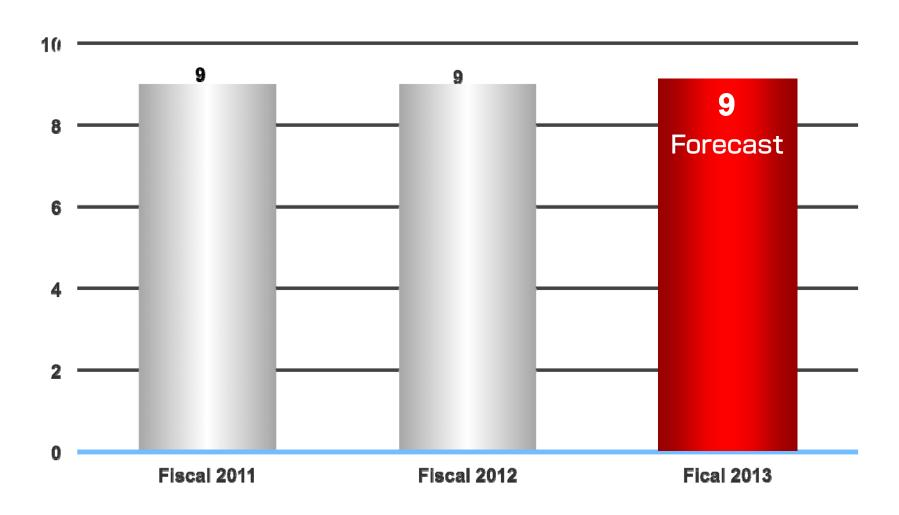
Net income

(100 million yen)



Changes in Dividends

(Yen)



90th Ordinary General Shareholders Meeting



Nissan Shatai Co., Ltd

Audit Reports by the Board of Statutory Auditors

Please refer to Page 34 of the 90th Shareholders' Report.

Audit Reports on Consolidated Financial Results

Please refer to Pages 32, 34 of the 90th Shareholders' Report.

Thank you for your attendance at the Meeting.



Nissan Shatai Co., Ltd.

90th Ordinary General Shareholders Meeting



Nissan Shatai Co., Ltd